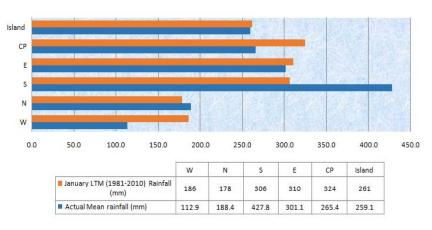
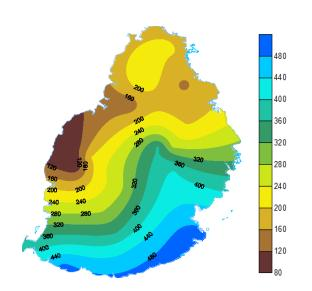
Mean Rainfall for 1-31 January 2018

Mauritius

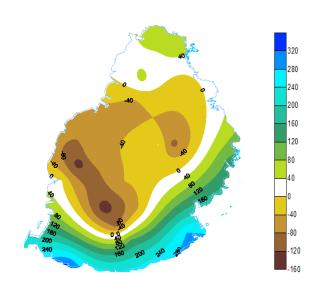
January 2019 received normal rainfall amounting to 259 mm, representing 99 % of the long term mean for the period.84 % of this rainfall was recorded in the last few days of the month. Very wet conditions prevailed to the South with an excess rainfall up to 320 mm, whereas to the West and over the Central Plateau it was locally deficient by up to 140 mm.



Observed Rainfall (mm)



Rainfall Anomaly (mm)



Outer Islands

		Amount (mm)			
	Stations	Actual Mean Rainfall	LTM Rainfall	% of LTM	
nes	Pointe Canon	106	149	71	
. <u>5</u>	PlaineCorail	125	130	96	
Rodrigues	Citronelle	105	188	56	
Agalega		292	274	107	
St Brandon		82.2	158	52	

Slightly below normal rainfall was observed at Rodrigues.

Below normal rainfall was observed at St. Brandon while Agalega received normal rainfall.

Ram Dhurmea ForDirector 11 February 2019